FEATURES

- OPTICAL OUTPUT POWER: Pf = 2.0 mW
- LOW THRESHOLD CURRENT Ith = 10 mA TYP @ Tc = 25°C
- WIDE OPERATING TEMPERATURE RANGE: Tc = -40 to +85°C
- · InGaAs MONITOR PIN-PD
- SMALL PACKAGE ø3.8 mm TOSA (Total length 13.0 mm MAX)

DESCRIPTION

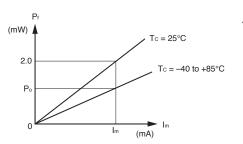
NEC's NX8310UA is a 1310 nm Multiple Quantum Well (MQW) structured Distributed Feed-Back (DFB) laser diode TOSA (transmitter optical subassembly) with InGaAs monitor PIN-PD in a receptacle type package designed for SFF/SFP transceivers with LC duplex receptacle. This device is ideal for Synchronous Digital Hierarchy (SDH) systems, long haul STM-4 (L-4.1), ITU-T recommendations, and SONET OC-12 (LR).

ELECTRO-OPTICAL CHARACTERISTICS (Tc = -40 to +85°C, unless otherwise specified)

PART NUMBER				NX8310UA		
SYMBOLS	PARAMETERS AND CONDITIONS		UNITS	MIN	TYP	MAX
Vop	Operating Voltage, CW, Pf = 2.0 mW		V	_	1.2	1.6
Ітн	Threshold Current	CW	mA	2	-	50
		CW, Tc = 25°C	mA	4	10	20
Pf	Optical Output Power, CW		mW	-	2.0	_
ηd	Differential Efficiency	CW	W/A	0.04	_	0.29
		CW, Tc = 25°C	W/A	0.07	0.10	0.20
IMOD	Modulation Current	CW, Pf = 2.0	mA	7		50
		CW, Pf = 2.0 mW, Tc = 25°0	mA	9	20	30
λρ	Peak Emission Wavelength, CW, Pf = 2.0 mW, RMS (-20 dB)		nm	1280	_	1335
SMSR	Side Mode Suppression Ratio, CW, Pf = 2.0 mW		dB	30	_	_
tr	Rise Time, IB = ITH, 10 to 90%		ns	-	_	200
t f	Fall Time, IB = ITH, 90 to 10%		ns	_	_	200
lm	Monitor Current, CW, Pf = 1.0 mW, VR = 1.5 V		μΑ	100	_	2000
lD	Monitor Dark Current	VR = 1.5 V VR = 1.5 V, Tc = 25 °C	nA nA			500 50
γ	Tracking Error ¹ , CW, Im =	= const. (Pf = 2.0 mW)	dB	-1.5	_	1.5
	Connector Repeatability	with master pigtail	dB	-1.0	_	1.0

Note:

1. Tracking Error : γ



$$\gamma = \left| 10 \log \frac{P_f}{2.0} \right| [dB]$$

ABSOLUTE MAXIMUM RATINGS¹

(Tc = 25°C, unless otherwise specified)

SYMBOLS	PARAMETERS	UNITS	RATINGS
Pf	Optical Output Power from Fiber	mW	5.0
lF	Forward Current of LD	mA	150
VR	Reverse Voltage of LD	V	2.0
lF	Forward Current of PD	mA	10
VR	Reverse Voltage of PD	V	15
Tc	Operating Case Temperature	°C	-40 to +85
Тѕтс	Storage Temperature	°C	-40 to +85
TSLD	Lead Soldering Temperature (10 s)	°C	350 (3 sec.)

Note:

 Operation in excess of any one of these parameters may result in permanent damage.

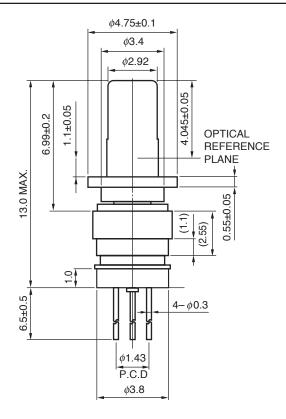
ORDERING INFORMATION

PART NUMBER	PACKAGE	PIN CONNECTION	
NX8310UA-AZ*	Ø3.8 mm TOSA	1	
		4 O LD 2	
		PD 3	

*Note:

Please refer to the last page of this data sheet. "Compliance with EU Directives" for Pb-Free RoHS Compliance Information.

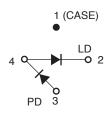
OUTLINE DIMENSIONS (Units in mm)



BOTTOM VIEW



PIN CONNECTIONS



Life Support Applications

These NEC products are not intended for use in life support devices, appliances, or systems where the malfunction of these products can reasonably be expected to result in personal injury. The customers of CEL using or selling these products for use in such applications do so at their own risk and agree to fully indemnify CEL for all damages resulting from such improper use or sale.

California Eastern Laboratories, Your source for NEC RF, Microwave, Optoelectronic, and Fiber Optic Semiconductor Devices.
4590 Patrick Henry Drive • Santa Clara, CA 95054-1817 • (408) 988-3500 • FAX (408) 988-0279 • www.cel.com

DATA SUBJECT TO CHANGE WITHOUT NOTICE

03/03/2003





4590 Patrick Henry Drive Santa Clara, CA 95054-1817 Telephone: (408) 919-2500

Facsimile: (408) 988-0279

Subject: Compliance with EU Directives

CEL certifies, to its knowledge, that semiconductor and laser products detailed below are compliant with the requirements of European Union (EU) Directive 2002/95/EC Restriction on Use of Hazardous Substances in electrical and electronic equipment (RoHS) and the requirements of EU Directive 2003/11/EC Restriction on Penta and Octa BDE.

CEL Pb-free products have the same base part number with a suffix added. The suffix –A indicates that the device is Pb-free. The –AZ suffix is used to designate devices containing Pb which are exempted from the requirement of RoHS directive (*). In all cases the devices have Pb-free terminals. All devices with these suffixes meet the requirements of the RoHS directive.

This status is based on CEL's understanding of the EU Directives and knowledge of the materials that go into its products as of the date of disclosure of this information.

Restricted Substance per RoHS	Concentration Limit per RoHS (values are not yet fixed)	Concentration contained in CEL devices		
Lead (Pb)	< 1000 PPM	-A Not Detected	-AZ (*)	
Mercury	< 1000 PPM	Not Detected		
Cadmium	< 100 PPM	Not Detected		
Hexavalent Chromium	< 1000 PPM	Not Detected		
PBB	< 1000 PPM	Not Detected		
PBDE	< 1000 PPM	Not Detected		

If you should have any additional questions regarding our devices and compliance to environmental standards, please do not hesitate to contact your local representative.

Important Information and Disclaimer: Information provided by CEL on its website or in other communications concerting the substance content of its products represents knowledge and belief as of the date that it is provided. CEL bases its knowledge and belief on information provided by third parties and makes no representation or warranty as to the accuracy of such information. Efforts are underway to better integrate information from third parties. CEL has taken and continues to take reasonable steps to provide representative and accurate information but may not have conducted destructive testing or chemical analysis on incoming materials and chemicals. CEL and CEL suppliers consider certain information to be proprietary, and thus CAS numbers and other limited information may not be available for release.

In no event shall CEL's liability arising out of such information exceed the total purchase price of the CEL part(s) at issue sold by CEL to customer on an annual basis.

See CEL Terms and Conditions for additional clarification of warranties and liability.